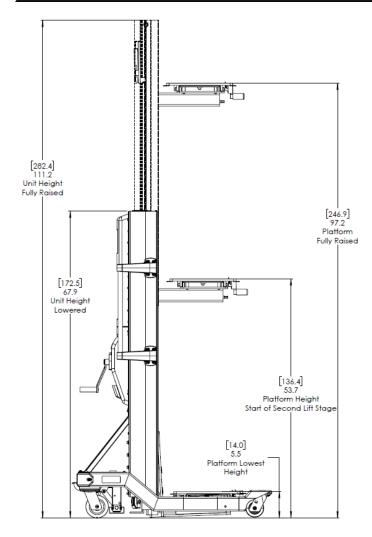
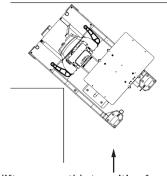


SL-350X™ **HAND-CRANKED LIFT**

Manual Data Center Lift





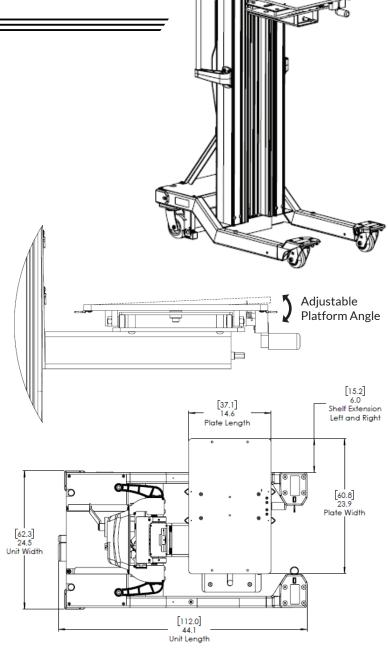
[cm] Dimensions:

The lift can smoothly transition from

a 32-inch aisle to a 40-inch aisle.

Capacity

DESCRIPTION	US (lb)	METRIC (kg)
Platform center (Platform retracted)	350	200
Platform edge (Platform extended)	200	91



Front Caster Swivel Lock Operation



CASTER UNLOCKED Key turned horizontally



CASTER **LOCKED** Key turned vertically

Weight

DESCRIPTION	US (lb)	METRIC (kg)
Total unit weight	333	151
Shipping weight	462	210

Specs.sl-350x.v00 © ServerLIFT LLC, Phoenix, AZ 85023